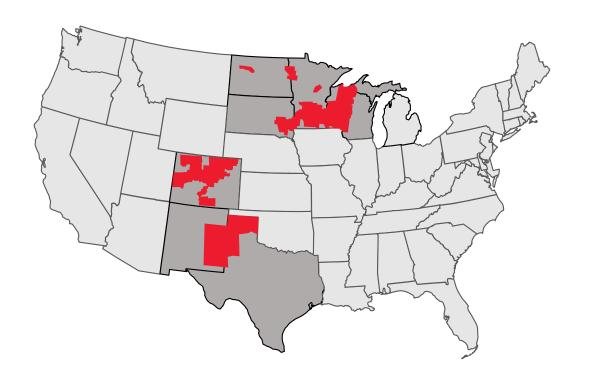


Xcel Energy



Serving eight states

- **3.7** million electricity customers
- **2.1** million natural gas customers

Nationally recognized leader:

- Wind energy
- Energy efficiency
- Carbon emissions reductions
- Innovative technology
- Storm restoration

Data based on 2021 Sustainability Report. To view full report: xcelenergy.com/sustainability.

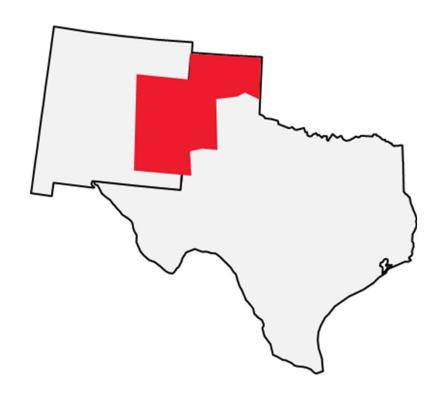
Corporate Structure


Xcel Energy Utility Holding Company Northern States Southwestern Public Service **Northern States** Company of Public Service Power Power Minnesota Wisconsin Colorado Company Electric & Gas Electric & Gas Electric Electric & Gas


© 2023 Xcel Energy

3

Powering New Mexico









Data based on 2021 Sustainability Report. To view full report: xcelenergy.com/sustainability.

Texas Customers





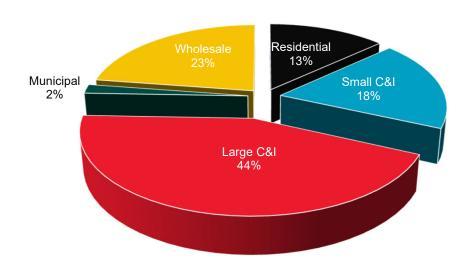


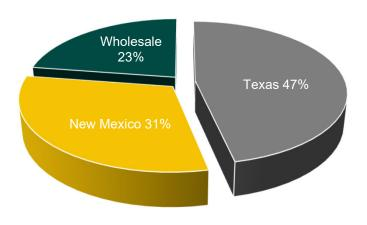
Data based on 2021 Sustainability Report. To view full report: xcelenergy.com/sustainability.

SPS Customers

Sales by Class

Jurisdictional Sales Split

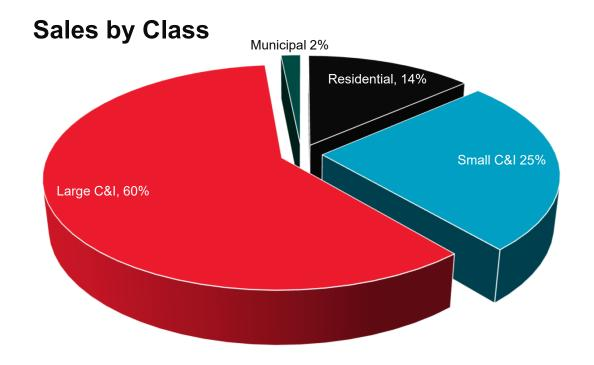




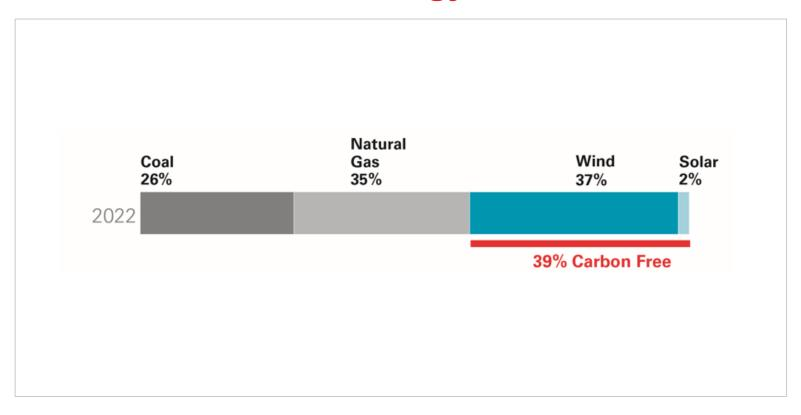
* SPS operates its production and transmission system as an integrated whole

Note: Data Represents Calendar 2022.

New Mexico Customers



2022 Energy Mix



^{*} SPS operates its production and transmission system as an integrated whole

NM IOU Comparison

2021 Information	SPS	EPE	PNM
Customer Sales Mix (2021)*			
Residential	15%	45%	36%
Commercial	27%	50%	41%
Industrial	59%	4%	23%
Production Peak (2021)**	4,018 MW	2,051 MW	1,968 MW

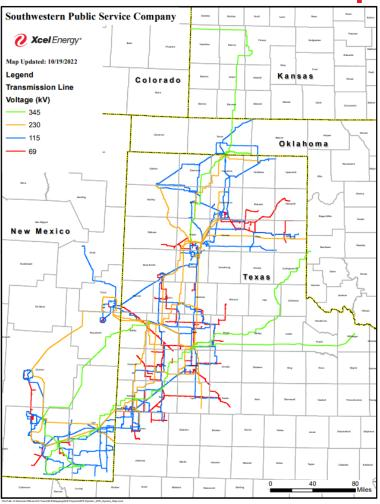
^{*}Source - NMPRC Website

^{**}Source - FERC Form 1

SPS Generation Resource Map



SPS Service Area Map



Powering the New Mexico Economy



Additional Information & Resources (click to open document)



Texas-New Mexico Info Sheet



Our Energy Future Brochure



Oct 2022 Tolk News Release

Additional Information & Resources

- Infographic How Solar Power Works
 20-02-410 Energy Generating Sources Infographic P04 (xcelenergy.com)
- Infographic How Wind Power Works
 20-02-410 Energy Generating Sources Infographic P04 (xcelenergy.com)
- Informational Video How Transmission Works
 https://www.youtube.com/watch?v=HiOu3pwk7Lo&feature=youtu.be
- SPS NM Sagamore Wind Facility
 20-12-403 SagamoreWindFactSheet.pdf (xcelenergy.com)
 Sagamore Wind Farm YouTube
- Xcel Energy Generation Portfolio Information <u>Solar | Energy Portfolio | Xcel Energy Hydro | Energy Portfolio | Xcel Energy Natural Gas | Energy Portfolio | Xcel Energy Nuclear | Energy Portfolio | Xcel Energy Biomass | Energy Portfolio | Xcel Energy
 </u>

Xcel Energy®